



2023-24 Evaluation Configurator Monthly Office Hour April 4, 2024



ACADEMICS

ALL TENNESSEE STUDENTS WILL HAVE ACCESS TO A HIGH-QUALITY EDUCATION, NO MATTER WHERE THEY LIVE

STUDENT READINESS

TENNESSEE PUBLIC SCHOOLS WILL BE EQUIPPED TO SERVE THE ACADEMIC AND NON-ACADEMIC NEEDS OF ALL STUDENTS IN THEIR CAREER PATHWAYS

EDUCATORS

TENNESSEE WILL SET A NEW PATH FOR
THE EDUCATION PROFESSION AND BE
THE TOP STATE IN WHICH TO BECOME AND
REMAIN A TEACHER AND LEADER FOR ALL





Agenda

In this meeting, we will discuss

- End of the year actions
 - Growth and Achievement Measure Selections
 - Monitoring Pacing
 - Finalizing Partial Year Exemptions
 - Entering final observations

Growth Measure Selections

dual growth score must

All teachers, including those who are anticipated to generate an individual growth score must have a **school- or district-level TVAAS composite** selection for growth entered in TNCompass.

Types of district and school level composites:

- 1. School-level TVAAS composites: selected by teacher/leader
- 2. District-level TVAAS composites: selected by teacher/leader
- 3. Feeder/Custom school-level TVAAS Composites: selected by teacher/leader and uploaded by district

Achievement Measure Selections



All teachers must have an achievement measure selection entered in TNCompass.

Types of Achievement Measures:

- 1. State assessments
- 2. TVAAS School- or District- wide Composites
- 3. Off-the-shelf assessments
- 4. Graduation rate
- 5. ACT/SAT assessments
- 6. Early postsecondary (EPSOs) exams
- 7. Industry certifications

Scores for TVAAS School- or District- wide Composites are automatically loaded into TNCompass. TVAAS Custom/Feeder Composites and all other achievement scores must be entered by the district.

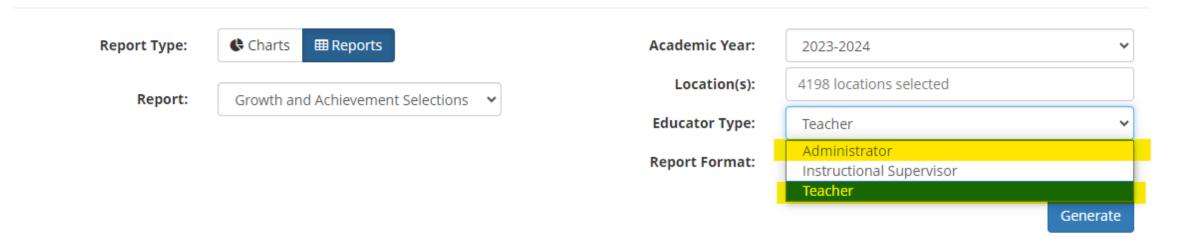
Monitoring Measure Selection using TNCompass




Reports



Report Selections




Monitoring Measure Selection using TNCompass




0	P			
Growth Measure				
TNCompass ID 💌	Growth Measure	~		
281	School-Wide: Overall: Composite (PK-12)			
685	School-Wide: TCAP: Numeracy (4-8)			
676	School-Wide: TCAP: Composite (4-8)			
679	School-Wide: TCAP: Literacy (4-8)			
676	School-Wide: TCAP: Composite (4-8)			
676	School-Wide: TCAP: Composite (4-8)			
685	School-Wide: TCAP: Numeracy (4-8)			
676	School-Wide: TCAP: Composite (4-8)			
679	School-Wide: TCAP: Literacy (4-8)	(
676	School-Wide: TCAP: Composite (4-8)			
685	School-Wide: TCAP: Numeracy (4-8)			
676	School-Wide: TCAP: Composite (4-8)			
676	School-Wide: TCAP: Composite (4-8)			
676	School-Wide: TCAP: Composite (4-8)			
676	School-Wide: TCAP: Composite (4-8)			
676	School-Wide: TCAP: Composite (4-8)			
676	School-Wide: TCAP: Composite (4-8)			
676	School-Wide: TCAP: Composite (4-8)			
676	School-Wide: TCAP: Composite (4-8)			
676	School-Wide: TCAP: Composite (4-8)			
685	School-Wide: TCAP: Numeracy (4-8)			

Monitoring Measure Selection using TNCompass



Q	R	s	Т	U	V	W	x
	Achievement						
	Measure		Achievement	Achievement	Achievement	Achievement	Achievement
Achievement Measure Catego	TNCompass ID 💌	Achievement Measure Type	Criteria 1	Criteria 2	▼ Criteria 3 ▼	Criteria 4	Criteria 5 🔻
TVAAS	828	School-Wide: Overall: Composite (PK-12)	1	2	3	4	5
State Assessments	824	Grade Level: Grades 3-8 Math Success Rate: (3-8)	0 - 42.0%	42.1% - 45.5%	45.6%	45.7% - 49.2%	49.3% - 100%
State Assessments	877	Grade Level: Grades 3-8 Social Studies Success Rate: (3-8)	0 - 67%	67.1% - 69.0&	69.1%	69.2% - 71.0%	71.1% - 100%
State Assessments	819	Grade Level: Grades 3-8 ELA Success Rate: (3-8)	0 - 51.0%	51.1% - 54.0%	54.1%	54.2% - 57.0%	57.1% - 100%
State Assessments	874	School-wide: Grades 3-8 Science Success Rate: (3-8)	0 - 45.4%	45.5%- 48.7%	48.8%	48.9% - 52.1%	52.2% - 100%
TVAAS	849	School-Wide: TCAP: Composite (4-8)	1	2	3	4	5
State Assessments	824	Grade Level: Grades 3-8 Math Success Rate: (3-8)	0 - 50%	50.1% - 53%	53.1%	53.2% - 56.2%	56.3% - 100%
State Assessments	819	Grade Level: Grades 3-8 ELA Success Rate: (3-8)	0 - 44%	44.1% - 47.4%	47.5%	47.6% - 50.9%	51.0% - 100%
State Assessments	819	Grade Level: Grades 3-8 ELA Success Rate: (3-8)	0 - 51.0%	51.1% - 54.0%	54.1%	54.2% - 57.0%	57.1% - 100%
State Assessments	873	Grade Level: Grades 3-8 Science Success Rate: (3-8)	0 - 46.0%	46.1% - 49.3%	49.4%	49.5% - 52.7%	52.8% - 100%
State Assessments	824	Grade Level: Grades 3-8 Math Success Rate: (3-8)	0 - 50.0%	50.1% - 53.0%	53.1%	53.2% - 56.2%	56.3% - 100%
TVAAS	849	School-Wide: TCAP: Composite (4-8)	1	2	3	4	5
TVAAS	849	School-Wide: TCAP: Composite (4-8)	1	2	3	4	5
State Assessments	820	School-wide: Grades 3-8 ELA Success Rate: (3-8)	0 - 43.1%	43.2% - 46.6%	46.7%	46.8% - 50.1%	

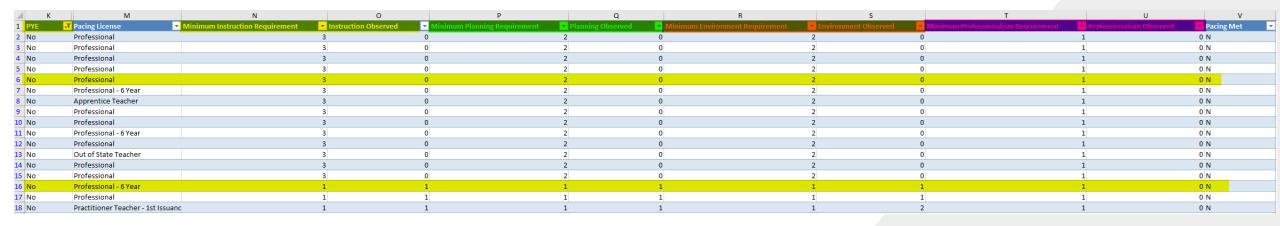
Entering Missing Measures in TNCompass



- The most efficient way to submit both achievement and growth measures, in bulk, is to use the import wizard in TNCompass.
- Instructions for utilizing the import wizard are posted on the TEAM website <u>here</u>.

Monitoring Pacing

Pacing can be monitored using the Pacing Guide Report from TNCompass.



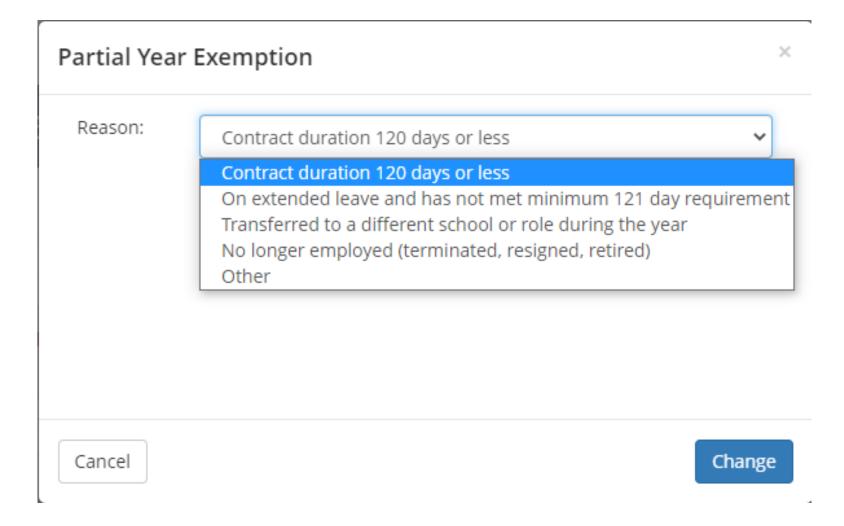
Partial Year Exemptions (PYE)

Acceptable Reasons for Partial Year Exemptions

- Educators with contracts of duration of 120 days or less
- Educators who have been on extended leave and have not met the minimum 121 day requirement
- Educators who have transferred to a different school during the year
- Educators who have transferred to another role during the year (Ex. Became an administrator at the semester)

Identifying an educator as PYE in TNCompass






Next Steps

- Upload any missing growth or achievement measure selections.
- Share information on pacing with principals.
- Identify any educators who should be PYE.
- Upload achievement measure scores as they become available. Scores for TVAAS School- or District- wide Composites are automatically loaded into TNCompass. Note: TVAAS Custom/Feeder Composites and all other achievement scores must be entered by the district.

Resources



- Achievement Measure Selection Guidance on the TEAM Website
- Growth Measure Selection Guidance on the TEAM Website
- Uploading Selections using the <u>Import Wizard Guidance</u>.

TEAM Website

- Evaluation Configurator Monthly Office Hours recording under Recently Released
- Teacher Evaluation Handbook under the Evaluation Tab

Support



Monthly office hours

Updated: May 9, 10	Evaluations Options & Preparing for the	Meeting
a.m. CT	2024-2025 School Year	

Email <u>TEAM.Questions@tn.gov</u>

Thank You!

#TNBestforAll

